


# Pioneer Petrotech Services Inc.







# Smart Gauges and Simple Software

www.pioneerps.com



www.pioneerps.com



# **Table of Contents**

Company Profile	1
Features of PPS Electronic Gauges	2

#### **MEMORY GAUGES**

PPS25 Silicon-Sapphire Memory Gauge	4
PPS25XM Extreme Memory Gauge	5
PPS28 Quartz Memory Gauge	
PPS28 Fast Response Quartz Memory Gauge	
PPS28-200°C Quartz Memory Gauge	
Memory Gauge Accessories	

#### SPECIALIZED GAUGES

PPS51 Short Memory Gauge	10
PPS52 Slim 1/2"OD Memory Gauge	
PPS55 Fast Sampling Memory Gauge	12
PPS56 Ultra-Fast Sampling Perforation Gauge	
PPS61 RTD Temperature Gauge	14
PPS62XM Pressure & External RTD Memory Gauge	15

### SRO AND MEMORY-SRO COMBO GAUGES

PPS26 Surface Read-Out Gauge	16
PPS58 Memory-SRO Combo Gauge	
PPS63 RTD-CCL Memory-SRO Combo Gauge	
PPS65 G-CCL Gauge	
5	

### SURFACE MONITORING

PPS31 Wellhead Pressure Logger	20
PPS31M Multi-Channel Wellhead Pressure Logger	
PPS33LR Long Range Wireless RemoteWatcher System	

# **Table of Contents**

#### **PERMANENT GAUGES**

PPS27 Permanent Downhole Monitoring System	25
PPS27 PDMS Surface Units	
PPS27 PDMS Accessories	
SmartGate Data Monitoring System	-

### **ARTIFICIAL LIFT MONITORING SYSTEMS**

PPS53XM Side Pocket Mandrel Gauge	2
PCPLink Pump Monitoring & Control System	
ESPLink Pump Monitoring & Control System	5

#### **GEOTHERMAL TOOLS**

PPS71 PT Geothermal Tools	37
PPS71 PTS & PTS-C Geothermal Tools	39
PPS71 Elite & Quartz Geothermal Tools	41
PPS71 Gamma-CCL Geothermal Tools	43
Fullbore Spinner	44
PPS36 DepthWatcher	45



# **Company Profile**

Pioneer Petrotech Services is headquartered in the beautiful city of Calgary, Alberta, Canada. PPS has regional offices, as well as multiple international representatives. The company was first incorporated in 1999 as a manufacturer of downhole pressure and temperature measurement gauges. From this point forward PPS has become recognized as a global leader in research, development, and manufacturing of high quality downhole pressure and temperature gauges, surface data loggers, permanent downhole gauges, and geothermal logging tools.



### Investing in Technology

PPS's lab and calibration facilities have always been world class, and as part of PPS's commitment to innovation and quality, an Electron Beam Welding Machine has been acquired. EB Welding is one of the best controlled, most robust welding processes which produces the highest quality welds. The better welds translates to more reliable and robust downhole tools. **EB** Welding Machine



## Quality Control

Recognizing the need for a comprehensive Quality Management System as part of all operations, PPS has established a program with detailed quality control procedures.

"We strive to continually improve the effectiveness of our quality management system and our commitment to customer satisfaction by monitoring our performance against our established objectives and through leadership that promotes employee involvement."

1

# **Features of PPS Electronic Gauges**

### Robust under high temperature and extreme well conditions

Based on state-of-the-art technologies and production engineering, PPS products can work consistently for long periods of time under sour or corrosive conditions, high working temperatures of up to 350°C and high pressure environments. The innovative mechanical and electronic design also makes the gauges resistant to vibration and interference.

### Easy to operate with simple-to-use software

PPS's proprietary software programs are user friendly, with intuitive interfaces that make interactions with the tool and data, seamless. PPS memory gauges contain large memory capacities so there is no need to reprogram the gauges after every run, unless you are using a different sample rate. All data files are in ASCII format.

### Low power consumption and long battery life

PPS gauges will work continuously over a long period of time consuming very little battery power. One single C size Lithium battery pack will power some models for over one year at a 30 second sampling rate.


### High sensitivity and accuracy

Piezo or quartz crystal transducers provide high sensitivity for accurate data acquisition.





# Memory Gauges



# **PPS25 Silicon-Sapphire Memory Gauge**

The **PPS25 Silicon-Sapphire Memory Gauge** measures bottom hole pressures and temperatures helping to evaluate productivity during many phases of well development including drilling, evaluation and production. One of the key advantages of the PPS25 is how easy it is to use from start to finish including programming, running a job and gauge maintenance. The SmartView software has a very user friendly interface, so operators can feel confident running the gauges and retrieving data. Also once the gauge is programmed with the desired sampling rates and durations, jobs can be run consecutively without needing to reprogram the gauge, saving time on site.





### Sensor Type

### Silicon-Sapphire

#### Pressure

Range–psi	6K   10K   15K
Accuracy–psi	± 0.03% FS
Resolution–psi	0.0003% FS
Drift–psi/year	<3

#### Temperature

Rating-°C	125 (257 °F)   150 (302 °F)   177 (350 °F)
Accuracy–°C	± 0.5
Resolution-°C	0.01

### Characteristics

Service	Sour Services
Power Source	Lithium Battery Pack
Communication	USB / RS232
Data Set	Time / Pressure / Temperature
Max OD-inches	0.75 (19 mm)   1.25 (32 mm)
Overall Length-inches	9.8 (248 mm)   10.8 (274 mm)
Housing Material	Inconel 718   Stainless Steel 17-4
Sampling Rate	1 sec to 18 hours per sample
Memory Capacity	4,000,000 data sets

### Applications:

- Pressure Build-up Tests
- Production Tests
- Pressure Gradients
- Pre/During/Post
   Stimulation Evaluation
- Interference Tests
- Fracturing Monitoring
- Injection Pressure Monitoring
- Coil Tubing Well Stimulation



# **PPS25XM Extreme Memory Gauge**

The **PPS25XM Extreme Memory Gauge** features an advanced piezo pressure transducer, high temperature electronics technology and a welded housing in order to maximize the gauge's performance in high pressure and high temperature well conditions. Whether the gauge is used in high concentration  $CO_2$  or  $H_2S$  the reinforced metal to metal seals prevent leaks, creating long term stability and reliability even in corrosive environments.



Applications:	Sensor Type	Piezo
Pressure Build-up Tests	Pressure	
	Range–psi	10K   15K   20K   25K   30K
Pressure Gradients	Accuracy–psi	± 0.03% FS
	Resolution-psi	0.0003% FS
<ul> <li>Pre/During/Post Stimulation Evaluation</li> </ul>	Drift–psi/year	<3
	Temperature	
Interference Tests	Rating-°C	150 (302 °F)   177 (350 °F)
	Accuracy-°C	± 0.5
Fracturing Monitoring	Resolution-°C	0.01
Drill Stem Tests	Characteristics	
	Service	Sour Services
	Power Source	Lithium Battery Pack
	Communication	USB / RS232
	Data Set	Time / Pressure / Temperature
	Max OD-inches	0.75 (19 mm)   1.27 (32 mm)   1.375 (35 mm)
	Overall Length-inches	w/C-size battery 10.7 (271.7 mm)
		w/CC-size battery 12.8 (352.1 mm)
	Housing Material	Inconel 718   MP35N
	Sampling Rate	1 sec to 18 hours per sample

Memory Capacity

# **PPS28 Quartz Memory Gauge**

The **PPS28 Quartz Memory Gauge** has an integrated quartz pressure transducer and high temperature electronics making it highly accurate and stable, perfect for critical well testing. It is designed for applications where high quality data is required from a high temperature environment. The SmartView software which accompanies the gauge has a user friendly interface, so operators can feel confident programming the gauges and retrieving data.





### Sensor Type

#### Quartz

#### Pressure

Range–psi	10K   16K   20K   25K
Accuracy–psi	± 0.02%
Resolution–psi	<0.01
Drift–psi/year	<0.02% FS

### Temperature

Rating-°C	177 (350 °F)
Accuracy–°C	± 0.2
Resolution-°C	<0.005

### Characteristics

Service	Sour Services
Power Source	Lithium Battery Pack
Communication	USB / RS232
Data Set	Time / Pressure / Temperature
Max OD-inches	0.75 (19 mm)   1.27 (32 mm)   1.375 (35 mm)
Overall Length-inches	24.8 (629 mm)   25.2 (640 mm)
Housing Material	Inconel 718   MP35N
Sampling Rate	1s – 18hrs/per sample
	(0.1s – 1.8hrs/per sample optional)
Memory Capacity	4,000,000 data sets

## Applications:

- Pressure Build-up Tests
- Pressure Gradients
- Interference Tests
- Injection Pressure Monitoring
- Drill Stem Tests
- Production Tests
- Pre/During/Post
   Stimulation Evaluation
- Fracturing Monitoring



# **PPS28 Fast Response Quartz Memory Gauge**

The **PPS28 Fast Response Quartz Memory Gauge** consists of a quartz pressure transducer and our advanced electronic circuit and mechanical design. The digital transducer contains three quartz crystal oscillators (pressure, temperature and reference) for high accuracy pressure measurement with high resolution, low drift, fast temperature response and perfect long-term stability.



### Applications:

### Sensor Type

### Quartz

#### Pressure

16K   20K   25K   30K
± 0.02%
<0.01
<0.02% FS

#### Temperature

Rating-°C	150 (302 °F)   177 (350 °F)   200 (392 °F)
Accuracy-°C	± 0.2
Resolution-°C	<0.005

### Characteristics

Service	Sour Services
Power Source	Lithium Battery Pack
Communication	USB / RS232
Data Set	Time / Pressure / Temperature
Max OD-inches	1.27 (32 mm)   1.375 (34 mm)
Overall Length-inches	w/single CC battery 25.0 (635 mm)
	w/dual CC battery 30.6 (777 mm)
Housing Material	Inconel 718   MP35N
Sampling Rate 1s – 18hrs/per sar	mple (0.1s – 1.8hrs/per sample optional)
Memory Capacity	2,000,000 data sets

### Pressure Build-up Tests

- Pressure Gradients
- Interference Tests
- Injection Pressure Monitoring
- Drill Stem Tests
- Production Tests
- Pre/During/Post
   Stimulation Evaluation
- Fracturing Monitoring

# PPS28-200°C Quartz Memory Gauge

The **PPS28-200°C Quartz Memory Gauge** integrates a hybrid quartz pressure transducer with PPS's proprietary hybrid high temperature electronics module, metal-to-metal and elastomer sealing technology for reliability in extreme conditions. Thanks to the latest innovations in hybrid electronic technology gauge life is greatly extended at extreme temperature, an advantage that allows the PPS28 gauge to dependably perform at a maximum temperature of 200 °C (392 °F).





# **Memory Gauge Accessories**



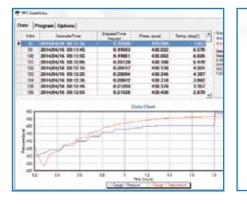
**High Temperature Batteries** 



USB Gauge Interface Cable



**Battery Tester** 



SmartView Software



Gauge Carrier



**O-ring Grease** 



**Carrying Case** 






0-rings

Crossovers

# **Specialized Gauges**




www.pioneerps.com



# **PPS51 Short Memory Gauge**

The PPS51 Short Memory Gauge is designed for applications with length limitations. The most common usage is for building this gauge into other downhole tools, such as water injection and plunger lift equipment. It is also used for general pressure surveys for gradient or build up tests. The gauge length is only 4.8 inches, including one half AA lithium battery pack. The userfriendly SmartView software is used for programming, downloading and processing data.



Actual length 4.8"

Sensor Type
-------------

### Silicon Sapphire

#### Pressure

Range–psi	Up to 15 kpsi
Accuracy–psi	± 0.03% FS
Resolution–psi	0.0003% FS
Drift–psi/year	<3

### Temperature

Rating–°C	150 (302 °F)
Accuracy–°C	± 0.5
Resolution-°C	0.01

# Applications:

- Stimulation Monitoring
- Pipeline Monitoring
- Fracture Monitoring
- Injection Pressure Monitoring
- Perforation Monitoring

### **Characteristics**

Sour Services
Lithium Battery Pack
USB / RS232
Time / Pressure / Temperature
0.75 (19 mm)
4.8 (122 mm)
Inconel 718   Stainless Steel 17-4
1 sec. to 18 hours per sample
1,000,000 data sets

# PPS52 Slim 1/2" OD Memory Gauge

The **PPS52 Slim** 1/2" **OD Memory Gauge** is designed for applications with outside diameter challenges. The half inch outside diameter of this memory gauge allows users to run this tool in tight space conditions. The most common usage is for pressure and temperature measurement with small inner diameter coiled tubing.



### Applications:

- Coiled Tubing Operations
- Drill Stem Tests
- Gradient Survey
- Pressure Build Up
- Stimulation Monitoring

## Pressure

Sensor Type

Range–psi	Up to 10 kpsi
Accuracy–psi	± 0.03% FS
Resolution–psi	0.0003% FS
Drift–psi/year	<3

### Temperature

Rating-°C	150 (302 °F)
Accuracy-°C	± 0.5
Resolution-°C	0.01

#### Characteristics

Service	Sour Services
Power Source	Lithium Battery Pack
Communication	USB / RS232
Data Set	Time / Pressure / Temperature
Max OD-inches	0.50 (12 mm)
Overall Length-inches	8.75 (222 mm)
Housing Material	Inconel 718   Stainless Steel 17-4
Sampling Rate	1 sec. to 18 hours per sample
Memory Capacity	1,000,000 data sets

Silicon Sapphire



# **PPS55 Fast Sampling Gauge**

The **PPS55 Fast Sampling Gauge** offers a great opportunity to catch sharp pressure changes, such as the pressure breaking point for reservoir fracturing or perforating operations. The gauge can record up to 500 data points per second. The large memory capacity of four million data points, allows operators to have sufficient downhole running time during job operations.



### Sensor Type

### Silicon Sapphire

#### Pressure

Range–psi	Up to 15 kpsi
Accuracy–psi	± 0.1%
Resolution–psi	0.01
Drift–psi/year	<3

### Temperature

Rating-°C	150 (302 °F)   177 (351 °F)
Accuracy–°C	± 0.5
Resolution-°C	0.05

### Characteristics

Service	Sour Services
Power Source	Lithium Battery Pack
Communication	USB / RS232
Data Set	Time / Pressure / Temperature
Max OD-inches	0.75 (19 mm)   1.25 (31 mm)
Overall Length–inches	9 (228 mm)   12 (304 mm)
Housing Material	Inconel 718   Stainless Steel 17-4
Sampling Rate	Up to 500 data sets per second
Memory Capacity	4,000,000 data sets

### Applications:

- Stimulation Monitoring
- Injection Pressure Monitoring
- Perforation Monitoring

# **PPS56 Ultra-Fast Sampling Perforation Gauge**



### Sensor Type

#### Pressure

Range-psi	Up to 30 kpsi
Accuracy-psi	± 0.03% FS
Resolution-psi	0.0003% FS
Drift–psi/year	<3

#### Temperature

Rating-°C	150 (302 °F)
Accuracy-°C	± 0.5
Resolution-°C	0.01

#### Characteristics

Service	Sour Services
Power Source	Lithium Battery Pack
Communication	USB / RS232
Data Set	Time / Pressure / Temperature
Max OD-inches	1.27 (32 mm)
Overall Length-inches	18.625 (473 mm)
Housing Material	Inconel 718
Fast Sampling Burst Rate	1,800 samples/sec
	to 115,200 samples/sec
Regular Sampling Rate	1 sec to 18 hrs per sample
Memory Capacity	2,000,000 data sets
Carrier Sizes-inches	1.65 / 2.0 / 2.5

The **PPS56 Ultra-Fast Sampling Perforation Gauge** utilizes PPS's robust electronic design with silicon on insulator technology to capture fast sampling burst rates from 7,200 to 115,200 samples per second. This fast sampling gauge has a large two million data set memory which gives the user the capability to set and capture critical events in two ways:

- Pressure Level Fast sampling triggered at a desired pressure level point
- Window Level Fast sampling triggered at a desired pressure amount over a set time period

The PerfView software was designed specifically for the perforation gauge and can be used for all programming and data retrieval. The PPS56 gauge makes a perfect tool for various applications requiring fast and accurate burst sampling up to 30kpsi.

Gauge & carrier shown above.



# **PPS61 RTD Temperature Gauge**

The PPS61 RTD Temperature gauge is for applications that require a fast response to temperature changes. It allows analysts to quickly diagnose downhole problems such as tubing or casing leakage. It can also be used for monitoring stimulation operations to see which zones are more effective. Using the same highly integrated design principles, the tool can be operated in areas with limited space.



· ·	-
Sensor	lvne
0011001	1,000

Range-psi

R1	٢D	

Up to 20 kpsi

### Applications:

- Temperature Logging
- Stimulation Monitoring
- Casing Leak Detection
- Tubing Leak Detection
- Injection Monitoring

Pressure

Temperature		

Rating-°C	150 (302°F)   177 (351°F)
Accuracy–°C	± 0.1
Resolution-°C	0.01

### **Characteristics**

Service	Sour Services
Power Source	Lithium Battery Pack
Communication	USB/RS232
Data Set	Time/Temperature
Max OD-inches	0.75 (19 mm)   1.25 (31 mm)
Overall Length-inches	10 (254 mm)
Housing Material	Inconel 718/Stainless Steel 17-4
Sampling Rate	1 sec to 18 hours per sample
Memory Capacity	1,000,000 data sets, Larger memory is available

# **PPS62XM Pressure & External RTD Gauge**

The **PPS62XM Pressure & External RTD Gauge** combines a piezo sensor with a highly accurate resistance temperaure detector (RTD) probe to allow users to obtain fast pressure and temperature responses. This product is primarily designed for detecting tubing and casing leakage problems. CCL can be added to the gauge for immediate measurement of temperature and pressure while locating casing collars. The gauge can be run in tandem with a depth measurement system, such as the PPS36 DepthWatcher which will enable the user to record line tension, speed and depth in conjunction with downhole data from the gauge.



### Applications:

- Stimulation Monitoring
- Pressure Build-up Tests & Gradients
- Production Tests
- Tubing and Casing Leakage Checking
- Interference Tests
- Injection Pressure Monitoring
- Coil Tubing Operation
- Monitor Artificial Lift
  Valve Efficiency

#### Sensor Type

#### Peizo/RTD

#### Pressure

Range–psi	10K   15K   20K
Accuracy–psi	± 0.03% FS
Resolution–psi	0.0003% FS
Drift–psi/year	<3

#### Temperature

Rating–°C	150 (302°F)   177 (350°F)
Accuracy–°C	± 0.2
Resolution-°C	0.01

#### Characteristics

Service	Sour Services
Power Source	Lithium Battery Pack
Communication	USB / RS232
Data Set	Time / Pressure / Temperature
Max OD-inches	1.27 (32 mm)
Overall Length–inches	22.3 (566 mm)
Housing Material	Inconel 718
Sampling Rate	1s – 18 hrs/per sample
	(0.1s – 1.8 hrs/per sample optional)
Memory Capacity	2,000,000 data sets



# Surface Read Out and Memory-SRO Combo Gauges



# **PPS26 Surface Read-Out Gauge**

The **PPS26 Surface Readout (SRO) Gauge** is designed for real time sampling of pressure and temperature data for applications focused on production optimization, well stimulation or reservoir development. Due to the gauge's stability and strong transmission distance, the PPS26 can send data from downhole to surface through one single conductor wireline cable at well depths up to 7,000 meters.



Sampling Rate



Sensor Type	Silicon-Sapphire	Quartz	Applications:
Pressure			
Range–psi	Up to 20 kpsi	Up to 30 kpsi	<ul> <li>Pressure Build-up Tests</li> </ul>
Accuracy-psi	± 0.03% FS	± 0.02%	Due a sumo Ore diserte
Resolution-psi	0.0003% FS	<0.01	Pressure Gradients
Drift–psi/year	<5	± 0.02% FS	Interference Tests
Temperature			
Rating-°C	150 (302 °F)   177 (350 °F)	177 (350 °F)   200 (392 °F)	Injection Pressure
Accuracy-°C	± 0.5	± 0.2	Monitoring
Resolution-°C	0.01	<0.005	Drill Stem Tests
Characteristics			Drill Stem Tests
Service	Sour Services	Sour Services	
Power Source	24-40 VDC	24-40 VDC	
Communication	Mono conductor wireline cable	Mono conductor wireline cable	
Data Set	Time / Pressure / Temperature	Time / Pressure / Temperature	
Max OD-inches	1.44 (36 mm)	1.44 (36 mm)	
Overall Length-inches	8.26 (209 mm)	17.64 (448 mm)	
Housing Material	Inconel 718   SS17-4	Inconel 718	

1 sec per sample

1.5 sec per sample



# **PPS58 Memory-SRO Combo Gauge**

The **PPS58 Combo SRO-Memory Gauge** offers flexibility in gauge operations for customers who want to use the gauge in either memory working mode or surface read out mode. An SRO adapter is installed on the gauge to connect to a wireline cable head to be able to change the gauge from a memory tool to a surface read out tool. SmartView software is used for memory gauge applications and a PPS26 surface unit with PPS SRO software is used for SRO operations.



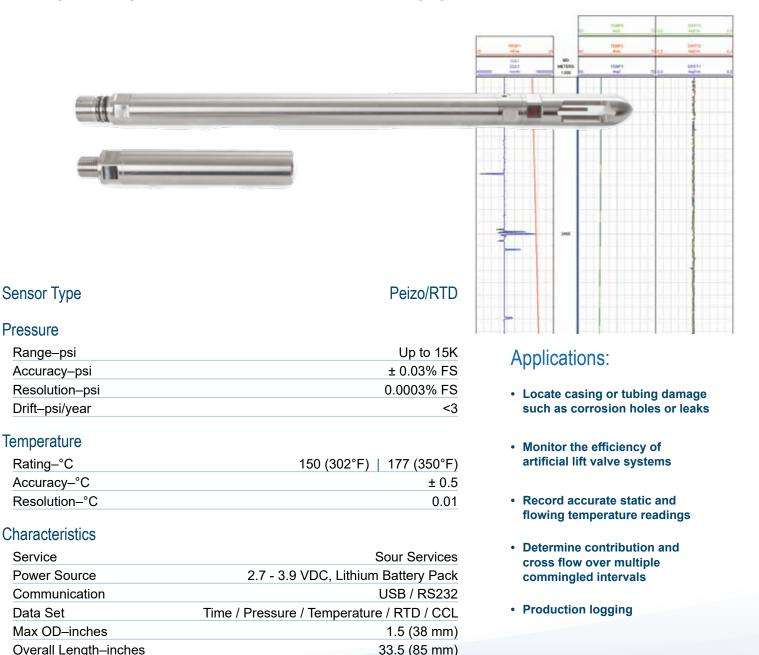
## Applications:

- Pressure Build-up Tests
- Pressure Gradients
- Production Tests
- Interference Tests
- Injection Pressure Monitoring
- Drill Stem Tests
- Pre/During/Post
   Stimulation Evaluation
- Fracturing Monitoring
- Coil Tubing Well Stimulation

Sensor Type	Piezo	Quartz
Pressure		
Range–psi	Up to 20 kpsi	Up to 20 kpsi
Accuracy-psi	± 0.03% FS	± 0.02% FS
Resolution-psi	0.0003% FS	<0.01
Drift–psi/year	< 3	< 0.02%FS
Temperature		
Rating-°C	150 (302 °F)   177 (350 °F)	150 (302 °F)   177 (350 °F)
Accuracy-°C	± 0.5	± 0.2
Resolution-°C	0.01	<0.005
Characteristics		
Service	Sour Services	Sour Services
Power Source	24-40 VDC   Lithium Battery	24-40 VDC   Lithium Battery
Communication	Mono conductor wireline cable	Mono conductor wireline cable
Data Set	Time / Pressure / Temperature	Time / Pressure / Temperature
Working Mode	Memory or SRO	Memory or SRO
Max OD-inches	1.44 (36 mm)	1.44 (36 mm)
Overall Length-inches	11.4 (290 mm)	30.4 (772 mm)
Housing Material	Inconel 718   SS 17-4	Inconel 718
Sampling Rate	1 sec to 18 hours per sample	1 sec to 18 hours per sample
Memory Capacity	2,000,000 data sets	2,000,000 data sets

# **PPS63 RTD-CCL Memory-SRO Combo Gauge**

The **PPS63 RTD-CCL Memory-SRO Combo Gauge** with its highly accurate RTD probe measures immediate temperature gradients while also measuring pressure and locating casing collars by CCL (casing collar locator). The gauge can be run in tandem with a depth measurement system, such as the PPS36 DepthWatcher which will enable the user to record line tension, speed and depth in conjunction with downhole data from the gauge.



1,000,000 data sets

0.1 second to 1.8 hours per sample

Inconel 718

Housing Material

Memory Capacity

Sampling Rate



# **PPS65 Gamma & CCL Memory/SRO Gauge**

The **PPS65 Gamma & CCL Memory/SRO Gauge** is designed for high temperature downhole conditions. The tool measures casing collar location, and gamma rays, and can be configured as either a memory tool or surface read out tool (SRO) tool.



60V

Cable Head

7.2 VDC

Lemo 4 pin with locker

**Operation Voltage** 

Connector

# Surface Monitoring



www.pioneerps.com



# **PPS31 Wellhead Pressure Logger**

The **PPS31 Wellhead Pressure Logger** is a programmable gauge that samples pressure and temperature providing real time monitoring. The logger has a highly viewable LCD display where data can be read and also has built in memory. The intrinsically safe design means this logger can be used in hazardous areas.

### Sensor Type

### Silicon-Sapphire

#### Pressure

Range–psi	Up to 15 kpsi
Accuracy–psi	± 0.03% FS
Resolution-psi	0.0003% FS
Drift–psi/year	<3

#### Temperature

Sensor Rating–°C	-20 (-4 °F) to 70 (158 °F)
Accuracy–°C	± 0.5
Resolution-°C	0.01
Environmental Temperature-°C	-40 (-40 °F)~70 (158 °F)*

#### Characteristics

Lithium Battery Pack
Time / Pressure / Temperature
Wireless (915 MHz, ISM)
hission Distance 328' (100 m)
MRO / SRO
1 sec to 18 hours per sample
2,000,000 data sets
1/2" NPT/Autoclave
Class I, Division 1, Group A, B, C & D, T4
(CAN and US), Exia IIC T4 (for Canada). LR1624
Class 1, Zone 0 AEx ia IIC T4 (for US only),
Ambient Temperature -40°C to +55°C)
m

### Applications:

- Gas Wellhead Build-up Tests
- Stimulation Monitoring
- Pipeline Monitoring
- Fracture Monitoring
- Wellhead Monitoring
- Injection Pressure Monitoring

# **PPS31M Multi-Channel Wellhead Logger**

The **PPS31M Multi-Channel Wellhead Logger** is integrated with a total of four pressure channels; either Silicon-Sapphire or Quartz transducers are available. Optionally the logger can be configured with three pressure transducers and one RTD temperature probe. It is a good choose for applications where high data quality is required.



- Gas Wellhead Build-up Tests
- Stimulation Monitoring
- Pipeline Monitoring
- Fracture Monitoring
- Wellhead Monitoring
- Injection Pressure
   Monitoring
- Perforation Monitoring



### Sensor Type Piezo (or Quartz\*) / RTD

#### Pressure

Range–psi	10K   15K   20K
Accuracy-psi*	± 0.03% FS
Resolution-psi*	0.0003% FS

### Temperature

Sensor Type	RTD (Pt1000)
Range-°C	-30 (-22 °F) to 85 (185 °F)
Accuracy-°C	0.5
Resolution-°C	0.005

### haracteristics

Channels	Up to 4
Display	Alphanumeric
Memory Capacity	20,000,000 samples
Sensor Channels	4 sensors; One built in,
	three external wired
External Wired Sensors	1.25" OD, ¼" HP Pressure
	sensors 15K/85C
	1.25" OD, 1/2" NPT Temperature
	sensor range -30C to 85C
Adapter	$^{1}\!$
	Inconel 718
Service	Sour Services
Power Source Standar	d Lithium Battery Pack (2 x 17Ah)
Optional Recha	argeable Battery Pack (2 x 5.6 Ah)
Data Set Tim	ne / Pressure / Temperature / RTD
Work Mode	SRO / MRO
Sample Rate	1s-18hr/sample
Connection	1/2" NPT / Autoclave / Custom
Safety Rating	Class I Division 1
Gro	oup A, B, C and D, T4 Ex ia IIC T4
Operating Temperature-	-°C -30 (-22 °F) to 60 (140 °F)
Operating Humidity	5 to 95% Non-Condensing



# **PPS33LR Long Range Wireless RemoteWatcher**

**PPS33LR RemoteWatcher** is a low-power multi-sensor monitoring system designed for applications that require simultaneous multipoint pressure, differential pressure, temperature and/or flow monitoring. The system is highly adaptive and cost effective. Customers can choose from multiple sensor and surface unit configurations based on the number of sensors needed and the transmission distance required.

The **Gateway-sensor configuration** allows customers to use the PPS Gateway and up to 16 sensors as a network. The Gateway is capable of transferring data to a computer and other devices, through USB and RS232/485 communication. The Gateway also has a 2 GB (15,000,000 samples at 60 sec/ sample) SD memory card as backup in the unlikely event of a power interruption. The **Gateway System configuration** allows customers to use the PPS Gateway and up to 16 sensors as a network, with the key difference being the LCD display with keypad and 16 real time status indicators. This allows customer to easily monitor sensor readings from the display panel, as well as check each sensor's signal strength and battery remaining. The status indicators clearly show which sensors are online or offline. The system also allows for streaming of remote data via the internet.



**PPS33LR Sensors** 



Gateway

GATEWAY

# **PPS33LR RemoteWatcher**

1

000

З

000

### System Components:

2

4

PPS

PPS33LR GATEWAY

1 Temperature Sensor

0

0

- Pressure Sensor
- Differential Sensor
- PPS Gateway
- Flow Sensor (Not Shown)
- PPS Gateway System (Not Shown)



# **PPS33LR Long Range Wireless RemoteWatcher**

#### PPS33LR Wireless Sensors

Sensor	Pressure (P+T) Sensor	Temperature Sensor	Turbine Flow Sensor *	Differential Pressure Sensor
Sensor Type	Silicon-Sapphire Quartz Optional	RTD	Turbine	Silicon-Sapphire
Range	5K   10K   15K   or other (Certified - see Certification Markings)	-50°C to 100°C -50°C to 200°C	15-1500 pulse/sec	Line: 2.9kpsi; Diff: 290 psi
Accuracy-psi	± 0.03% FS	±1°C	±1%	1.5 psi
Resolution	0.0003% FS	0.01 °C	1 pulse	0.01 psi
Connection	1/2" NPT	1/2" NPT	1" NPT	1/8" NPT Female

### PPS33LR Sensor Characteristics

Service	Sour Service	
Environmental Temperature	-40 °C (-40 °F) to 70 °C (158 °F)	
Battery Type	Lithium Size D 3.6V	
Memory	4 million data sets	
Certification Marking (Pressure & 100 °C Temperature Models only)	Ex ia IIB T4 Ga Class I, Zone 0, AEx ia IIB T4 Ga I.S. Class I, Division 1, Groups CD, T4 -40°C ≤ Ta ≤ 60°C	
Wireless Transmission Distance (Dependent on Line of Sight)	100 m up to several km; further distances require a high gain antenna	
Transmission Power	+24dBm (250mW) Software selectable	

### PPS33LR Gateways

Type of Unit	Gateway	Gateway System
Environmental Temperature	-40°C to 70°C	-40°C to 70°C**
Power Source	DC 9-32 V	DC 9-32 V
Sample Rate	1 sec to 60 sec/sample	1 sec to 60 sec/sample
Dimension-inch	6.3 x 6.2 x 3.19	14.5 x 13.5 x 7.5
Data Set	Time/Pressure/ Temperature/Flow Rate	/Time/Pressure Temperature/Flow Rate
Interface Types	USB/RS232/RS485	USB (RemoteView Software) RSRS232/RS485 (Modbus/Push) GSM - Cell Network
Wireless Transmission Distance	dependent on unobstructed line of sight, will be further with high gain antenna	dependent on unobstructed line of sight, will be further with high gain antenna

\* Transmitter limits only

\*\* LCD Display environmental temperature is -20 °C ~ 70 °C

# Permanent Gauges



www.pioneerps.com



# **PPS27 Permanent Downhole Monitoring Systems**

### Overview

**PPS27 permanent downhole monitoring systems** have multiple levels of gauges and surface data acquisition units (SDAU) to choose from. This equipment can be used for diverse applications from low pressure CBM wells to extremely corrosive wells with high concentration carbon dioxide [CO<sub>2</sub>] and/or hydrogen sulfide [H<sub>2</sub>S].

PPS can also provide all the accessories necessary for intelligent well completions. This includes gauge carriers, downhole cable, cable protectors, cable head and wellhead outlets.

### Premium, Elite & LPLT Series

Customers can choose from single to multi-drop permanent gauge completions with an option of gauge reading tubing pressure or annulus pressure. All of PPS's state-of-theart downhole tools incorporate industry leading sensors, innovative electronic components, and an electron beam welded housing design.

The Premium Series offers peizo silicon-sapphire downhole electrical gauges that record point measurements of pressure, temperature and/or vibration. They are rated up to 10,000 psi [68,947 kPa] and 125°C [257°F], however higher ratings are available by request.

### **Benefits:**

- Analyze draw-down and build-up pressure transients to enhance production
- Increase asset management by enabling a deeper understanding of reservoir performance and optimization
- Acquire pressure and temperature information without requiring well intervention

The Elite Series offers highly accurate quartz downhole electrical gauges that record point measurements of pressure and temperature. They are rated up to 25,000 psi [172,369 kPa] and 200°C [392°F], and additional pressure and temperature ranges are available upon request.

The low pressure low temperature LPLT Series offers quartz downhole electrical gauges with the high accuracy and resolution associated with quartz gauges at a mid-range cost. They are rated up to 10,000 psi [68,947 kPa] and  $130^{\circ}$ C [266°F].

There are different SDAU configurations to choose from, including SmartWatcher Touch which provides instant data trending and charting or SmartWatcher II which makes it possible to connect up to four wells—with a maximum of four gauges per well—and therefore a total of 16 gauges communicating to the surface unit.

### **Analog Series**

The **PPS27 Analog Series** is specifically designed for low cost permanent low pressure, low temperature monitoring and remediation monitoring. Using 4-20mA output and integrated cable head, this option can provide high quality data, with easy installation and no need for additional surface monitoring equipment. Overall the design is based on the Premium Series of peizo silicon-sapphire gauges, but modified to provide a reliable and effective alternative for applications below 3,000 psi and 110°C.



### **Elite Series**

**Quartz Gauges** 

Sensor	Quartz
Pressure Ranges*–psi	10K   16K   25K
Temperature Range*–°C	150   177
Service	$H_2S / CO_2$ Services

\* Additional pressure and temperature ranges available upon request

### **Premium Series**

**Piezo Gauges** 

Sensor	Piezo	
Pressure Ranges*–psi	6K   10K	
Temperature Range*–°C	20 to 125	
Vibration Sensor	MEMS Accelerometer	
Service	H <sub>2</sub> S / CO <sub>2</sub> Services upon request	

\* Additional pressure and temperature ranges available upon request

### **LPLT Series**

**Quartz Gauges** 

Sensor	Quartz	
Pressure Ranges–psi	5K   10K	
Temperature Range–°C	20 to 130	
Service	H <sub>2</sub> S / CO <sub>2</sub> Services upon request	

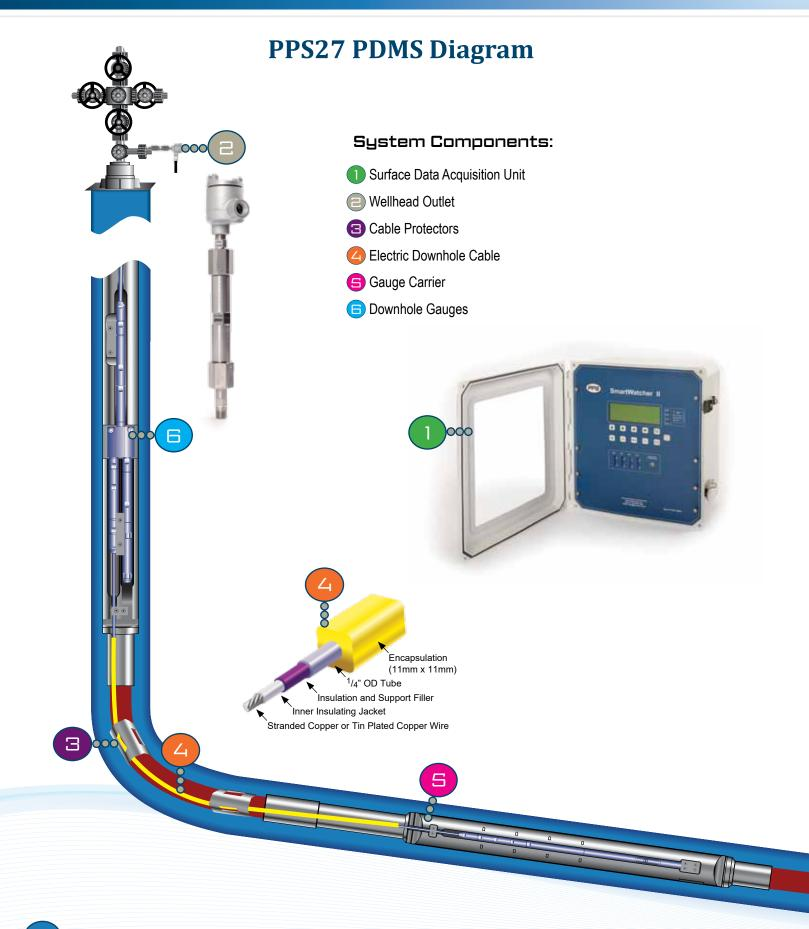
### **Analog Series** Silicon Sapphire Gauges

omeon ouppine daugeo		
Sensor Type	Silicon-Sapphire	
Pressure Range–psi	0 to 3K psi	
Temperature Range–°C	20 to 110	

## System Applications

- Production optimization
- Injection monitoring
- CO<sub>2</sub> injection monitoring
- Observation well monitoring
- Pump system monitoring
- Well testing without additional equipment
- Intelligent completions
- Pressure build-up surveys without additional equipment





### SmartWatcher

PPS SmartWatcher is a data acquisition unit available in multiple configurations for downhole data interfacing, processing and logging. This system has a modular structure that connects to multiple gauges with a single cable (maximum four downhole gauges) and supports Modbus/ RTU communication. The modular structure allows for maximum flexibility with unit expansion for different applications, enhanced reliability in harsh environments, independent mobility for unit improvement, upgrades and certification, and convenience for production and unit maintenance.

### SmartWatcher II

This is the most advanced SDAU that PPS offers, because it is able to have up to four wells communicating to it. Each well can have a maximum of four gauges connected for a total of 16 gauges communicating with the SmartWatcher II unit. Other features include internal memory, an SD card, Modbus/Push data port via RS485 or RS232, AC & DC power entries, and solar station availability. The electronics are enclosed in a NEMA-4 box with a large viewing window so that data reading and system status can be monitored without opening the door. The unit is compatible with PPS's online remote monitoring.

## SmartWatcher Touch

SmartWatcher Touch surface data acquisition unit provides a convenient touch screen for viewing real time numeric data or graphical representations of the data. Two channels of pressure, one channel of temperature and three axes of vibration can all be displayed at the same time. The samples that are displayed are simultaneously saved to text files which can later be extracted to a standard USB memory drive.











## **PPS27 PDMS Accessories**

## Gauge Carrier

PPS gauge carriers are designed for long term reliability with pressure testable metal to metal seals and can be configured for single, dual and Y-splice gauges. Materials are available to meet any type of downhole environment, such as 4140, 4150, 13CrL80, SN95, 1925 or Super 13 Chrome. The carrier is machined from one solid block of material and complies with API 5CT guidelines.

## Permanent Downhole Cable

The standard cable that PPS uses is suitable for high pressure, high temperature environments. The cable has <sup>1</sup>/<sub>4</sub>-inch outside diameter steel outer cable and can be either SS316 or Alloy825. Other features of this cable include:

- Maximum pressure up to 20,000 PSI
- Temperature rating up to 150°C or 200°C based on material and environment
- Tensile rating >1 tonne typical
- Conductor 18AWG stranded wire

## Cable Head & Cable Splice

The cable head and cable splice have multiple metal to metal seals and are pressure testable in the field. The cable head has rotation and vibration protection built in. The specifications are:

- 1/4" Tube cable with max OD 0.875"
- SS316 / Inconel718
- Pressure Rating 25,000 PSI
- Temperature Rating 0 to 200 °C





## **PPS27 PDMS Accessories**

## **Cable Protectors**

Cable protectors are used across the tubing joints to protect the cable from mechanical damage. Customers can choose from iron cast or cannon style protectors. Iron cast protectors are recommended due to their exceptional longitudinal and rotational slippage resistance (Longitudinal > 5 tonnes, Rotational > 3 tonnes), and crush resistance (~4 tonnes).

## Wellhead Outlet

The wellhead outlet is a device that is used to connect downhole cable to the surface data acquisition system. Its primary purpose is to provide wellhead pressure control upon cable termination. It has metal to metal seals, accepts one conductor and can accommodate most flanged connections.

## **PPS Software**

SmartWatcher software allows for system configuration and diagnostics. It has full Modbus support and displays data in real time as needed. Data can also be downloaded from an SD card and flash memory.



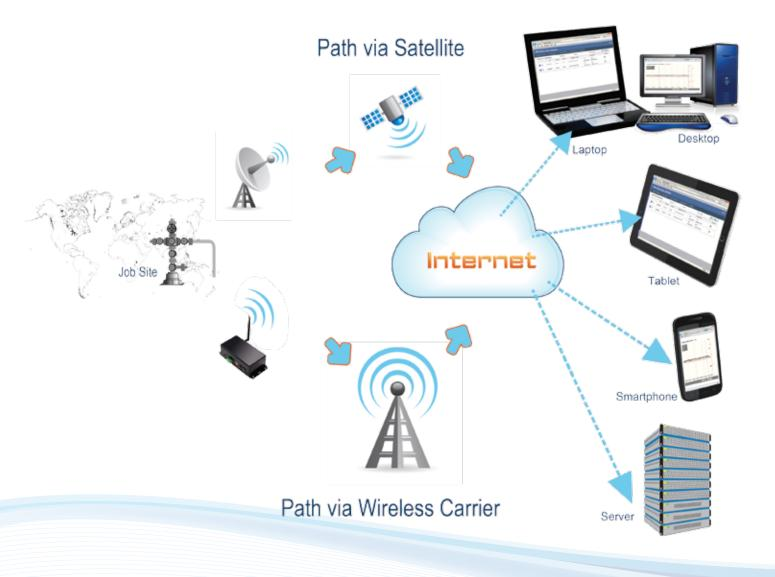




## **SmartGate Data Monitoring System**

In applications where it is critical to have access to real time data, SmartGate provides a convenient solution. At the job site a surface unit is setup to communicate via a wireless internet gateway. Then customers can use SmartGate's web-based platform, to access and download real time data as needed. Data from the tools is also stored in the SDAU's or logger's memory and on secured servers at the PPS headquarters in Calgary, designated solely for PPS clients.

The SmartGate system is capable of sending alert e-mail and text messages to registered users, if the data received from the tools moves outside of the acceptable parameters created on setup. Users can also change the alarm settings and sampling rates of the connected device, if changes need to be made to ensure optimum operations. This gives client's peace of mind knowing their job site is being monitored day and night.



# Artificial Lift Monitoring Systems



www.pioneerps.com



## **PPS53XM Side Pocket Mandrel Memory Gauge**

The PPS53XM Side Pocket Mandrel Memory Gauge (SPMG) has a welded housing and uses an advanced piezo pressure transducer to increase the gauges performance at high pressure. The tool is powered by 2 AA lithium battery packs for longer duration downhole. The gauge gets set within the mandrel using standard slickline procedures, and can be retrieved using standard side pocket mandrel tools. These gauges use the simple and powerful PPS SmartView software for all programming and data retrieval, whether done in the field or in the office.



### Sensor Type

#### Pressure

Range–psi	Up to 15 kpsi
Accuracy–psi	± 0.03% FS
Resolution–psi	0.0003% FS
Drift–psi/year	<3
Pressure reading	Tubing or Annulus

#### Temperature

Rating-°C	150 (302°F)   177 (351°F)
Accuracy–°C	± 0.5
Resolution-°C	0.01

#### Characteristics

Service	Sour Services
Power Source	Lithium Battery Pack
Communication	USB / RS232
Data Set	Time / Pressure / Temperature
Max OD-inches	1.0 (24.5 mm)
Overall Length-inches	18.1 (459.7 mm)
Housing Material	Inconel 718
Sampling Rate	1 sec. to 18 hours per sample
Memory Capacity	2,000,000 data sets

## Applications:

- Gas Lift Optimization and Memory Gauge Application
- Tubing pressure
- Frac monitoring
- Monitoring of flowing wells with no tubing restrictions
- Reads tubing or annulus pressure depending on the model chosen

## **PCPLink Monitoring & Control System**

The **PCPLink (progressive cavity pump)** monitoring system provides real time downhole pressure measurements and the full vibration spectrum of three axes creating a snapshot of whether PCP is operating within optimum parameters. The SmartWatcher Touch surface unit was specifically designed to provide a convenient interface for viewing real time numeric data or graphical representations of the data.

By using vibration as a leading indicator of equipment health, operators can recognize issues and plan preventative maintenance thereby protecting and increasing pump longevity. As well pressure data can prompt operators to vary the pump speed, maximizing pump efficiency and production, all while maintaining bottom-hole pressure.

Having the ability to control the pump is essential to maintaining optimum pump lifting efficiency. Using PCPLink operators can monitor pressure, and temperature. Using these values, alarms can be setup for monitoring and control of the pump.

## System Applications

- Dual pressure monitoring provides information on PCP operating conditions
- Diagnose and plan PCP maintenance to prevent system failure and reduce pump down time.
- Increase pump lifting efficiency while controlling the pump operating time



## **PCPLink Monitoring & Control System**



### Pressure

Pressure Sensor	Dual Piezo
Pressure Range–psi	10K or 15K upon request
Accuracy–full scale	± 0.03% FS
Resolution-psi @ 1 sec	0.015% FS

### Temperature

Temperature Range–°C	20 to 180
Accuracy–°C	± 0.5
Resolution–°C @ 1 sec	0.01

### Vibration

Vibration Sensor	MEMS Accelerometer	
easurement Range		
Resolution	7.5 ug	

### **Other Characteristics**

Service	H <sub>2</sub> S/CO <sub>2</sub> Services upon request
Maximum OD-incl	nes 1.0
Data Set	Time / Pressure 1 & 2 / Temperature / Vibration
Housing Material	Inconel 718



PCPLink Dual Pressure Gauge

The **ESPLink electric submersible pump monitoring system** can measure pressure, temperature, pump motor operating parameters, and vibration on the x, y and z axes. One of the key advantages of the PPS system is the high level of accuracy and resolution provided for all measurements.

A gauge is placed underneath the ESP motor in line with the completion string and can measure all or some of the following parameters depending on the gauge chosen; intake pressure and temperature, discharge pressure, current leakage, motor winding/oil temperature and vibration (x, y, z). The discharge pressure is routed through a pressure tube.

Vibration analysis, properly done, allows the operator to evaluate the condition of pumps and avoid failures. By using three axes of vibration as a leading indicator of ESP health, operators can recognize issues and plan preventative maintenance before the pump is damaged beyond repair. This allows for accurate forecasting regarding preventative pump maintenance and helps increase ESP longevity. Having the ability to control the pump is essential to maintaining optimum pump lifting efficiency. With ESPLink operators can monitor intake and discharge pressure, as well as set parameters for the minimum and normal dynamic fluid level, and the critical and normal motor temperature. When these values are entered into the monitoring system, commands will be sent to the VFD to either stop or restart the pump when these specific levels are reached.

Accurate measurement of static and dynamic well parameters (intake pressure and temperature) on a multi-well reservoir can also enable reservoir engineers to update the reservoir model and perform transient analysis.



Touch System (ST)



ESPLink Gauge



## **ESPLink Monitoring & Control System**

## Surface Touch System (ST)

Memory capacity	32 GB SD Card (2 GB Factory Default)
Operating System	Industry HMI
Display	4.7" Colour Touchscreen
Power	110V to 240V AC
Operating Temperature	- 40 °C to 75 °C (- 40 °F to 167 °F)

## ESPLink-4 Downhole Gauge

	Rating	Accuracy	Resolution
Pressure (Intake)	6,000 psi	0.05 % FS	0.02 psi
Current Leak	25 mA	0.05 % FS	1 uA
Temperature (Intake   Motor)	150 °C   210 °C	0.67 % FS	0.01 °C

## ESPLink-7 Downhole Gauge

	Rating	Accuracy	Resolution
Pressure (Intake)	6,000 psi	0.05 % FS	0.02 psi
Vibration (x, y, z)	12 g	0.5 % FS	2 mg
Current Leak	25 mA	0.05 % FS	1 uA
Temperature (Intake   Motor)	150 °C   210 °C	0.67 % FS	0.01 °C

### ESPLink-8 Downhole Gauge

	Rating	Accuracy	Resolution
Pressure (Intake   Discharge)	6K psi   6K psi	0.05 % FS	0.02 psi
Vibration (x, y, z)	12 g	0.5 % FS	2 mg
Current Leak	25 mA	0.05 % FS	1 uA
Temperature (Intake   Motor)	150 °C   210 °C	0.67 % FS	0.01 °C



ESPLink Gauge

# Geothermal Tools



www.pioneerps.com

	Memory Mode	SRO Mode	Temperature Max.	Pressure Max.	Flow Profile	Casing Collar Locator	Gamma Ray	Memory Capacity
PPS71 PT	$\checkmark$	$\checkmark$	350°C	10kpsi				6,000,000
PPS71 PTS	$\checkmark$	$\checkmark$	350°C	10kpsi				6,000,000
PPS71 PTS-C	$\checkmark$	$\checkmark$	350°C	10kpsi		$\checkmark$		2,000,000
PPS71 Elite	$\checkmark$		350°C	10kpsi		$\checkmark$	$\checkmark$	2,000,000
PPS71 Quartz	$\checkmark$		350°C	18kpsi	V	$\overline{\checkmark}$		2,000,000
PPS71 G-CCL	$\checkmark$		N/A	N/A	N/A		$\checkmark$	2,000,000

## **Choose a PPS71 Geothermal Tool**



## **PPS71 PT Geothermal Tools - Memory / SRO**

The **PPS71 PT Geothermal Tools** are designed for extreme, high temperature downhole conditions. The robust electronics combined with vacuum flask technology allow these products to perform at 350 °C (662 °F) continuously, for four hours. The tool measures pressure and temperature, and can be configured as either a memory tool or surface read out (SRO) tool. The measurements are done with a highly sensitive silicon-sapphire (piezo) transducer and a resistance temperature detector (RTD). The RTD is exposed to the well fluids for faster response and higher accuracy.



#### Pressure Measurement

Sensor Type	Silicon-Sapphire
Pressure Range	5K psi   10K psi
Accuracy	± 0.03% FS
Resolution	0.0003% FS

#### **Temperature Measurement**

Sensor Type	RTD (Pt1000; 4-wire)
Temperature Range	300 °C (572 °F)   350 °C (662 °F)
Accuracy	± 0.5 °C
Resolution	0.01 °C

### Environmental

Temperature Rating–Standard Housing	177 °C (350 °F)
Temperature Rating-Flask Housing 300 °C (572 °F) OD 1.56	"   350 °C (662 °F)
OD 1.75"	
Downhole Time (OD 1.75") 4 hours at 350 °C (662 °F)   6 hour	s at 300 °C (572 °F)
8 hours at 250 °C (482 °F)   10 hour	s at 200 °C (392 °F)
Downhole Time (OD 1.56") 4 hour	s at 300 °C (572 °F)
5.5 hours at 250 °C (482 °F)   7.5 hour	s at 200 °C (392 °F)

### Features:

- Operating temperatures up to 350 °C (662 °F)
- Fast response RTD temperature sensor
- Operates in either memory or surface read out mode
- Surface read out mode using e-line is compatible with the Warrior or PPS SRO acquisition system
- Can be combined with PPS36 DepthWatcher if depth measurement is needed



## **PPS71 PT Geothermal Tools - Memory / SRO**

## Memory Tool Specifications

Sampling Rate	0.1 s – 1.8 hrs/per sample
Data Sets	Time / Pressure / Temperature
Memory Capacity	6,000,000 data Sets
Communication Interface	USB
Communication Rate	115,200 bits/s
Operation Voltage	2.7 – 3.9 VDC
Battery	180 °C (356 °F) C-size Li-battery (5 A hr/3.6 V)
Connector	Lemo 6 pin with locker

## Surface SRO Interface

Transmitter Sampling Rate	0.1 s – 1.8 hrs/per sample
Data Transmission Rate 9,60	0 bits per second via standard electrical cable
Data Transmission Distance	Up to 7,000 meters via standard electrical
cable	
Compatibility	Warrior 8 or newer versions
Communication Port	USB 2.0 to PC
Power Input	100 - 240 VAC
Surface Unit Power Output	+60 VDC
Working Temperature	-40 °C (-40 °F) to 85 °C (185 °F)
Humidity	90%
Condensation	No
Material	Aluminum
Connectors 1 AC Power, 1	DC Power, 1 USB Port and 1 Gauge Interface
Dimensions-inches	7.75 (196 mm) x 4 (101 mm) x 3.25 (82 mm)
Interface	USB 2.0

### Mechanical and Materials

Service	Sour Services
Outside Diameter–inches 1	56 (39 mm) Memory Only   1.75 (44 mm)
Overall Length Memory Tool-incl	nes 59.3 (1,506 mm) with bullnose
Overall Length SRO Tool-inches	104.5 (2,654 mm) with bullnose
Housing Material	Austenitic stainless steel



## **PPS71 PTS & PTS-C Geothermal Tools**

The **PPS71 PTS-C Geothermal Tools** are designed for extreme subsurface conditions. The robust electronics combined with vacuum flask technology allow these products to perform at 350 °C (662 °F) continuously, for four hours. The tool measures pressure, temperature, casing collar location, and flow profile and can be configured as either a memory tool or surface read out tool (SRO) tool. The measurements are done with a highly accurate silicon-sapphire (piezo) transducer, a fast response resistance temperature detector (RTD), the customer's choice of either a continuous or fullbore spinner flowmeter and a highly sensitive CCL. The PPS71 PTS-C's CCL has a magnet and central coil arrangement which amplifies current providing a readable voltage spike or "collar kick" as data, giving end users an important control for depth correlation.

#### **Pressure Measurement**

Sensor Type	Silicon-Sapphire
Pressure Range	5K psi   10K psi
Accuracy	± 0.03% FS
Resolution	0.0003% FS

#### **Temperature Measurement**

Sensor Type	RTD (Pt1000; 4-wire)
Temperature Range	300 °C (572 °F)   350 °C (662 °F)
Accuracy	± 0.5 °C
Resolution	0.01 °C

#### Flow Measurement

Sensor Type	Reed switch/magnetic
Flow Rate Range	5 – 7,000 RPM
Accuracy (≥ 20 RPS)	± 0.5 revolution
Accuracy (≤ 20 RPS)	± 0.25 revolution
Resolution (≥ 20 RPS)	0.5 RPS
Resolution (≤ 20 RPS)	0.1 RPS

#### Environmental

Temperature Rating–Standard Housing	177 °C (350 °F)
Temperature Rating-Flask Housing 300 °C (572 °F) OD 1.56	"   350 °C (662 °F)
OD 1.75"	
Downhole Time (OD 1.75") 4 hours at 350 °C (662 °F)   6 hour	rs at 300 °C (572 °F)
8 hours at 250 °C (482 °F)   10 hour	rs at 200 °C (392 °F)
Downhole Time (OD 1.56") 4 hours at 300 °C (572 °F)   5.5 hour	rs at 250 °C (482 °F)
7.5 hou	rs at 200 °C (392 °F)



PPS36 DepthWatcher



SRO Surface Box

### Features:

- Operating temperatures up to 350 °C (662 °F)
- Fast response RTD temperature sensor
- Continuous or full-bore spinners are available
- Operates in either memory or surface read out mode
- Surface read out mode using e-line is compatible with the Warrior or PPS SRO acquisition system
- Can be combined with PPS36
   DepthWatcher if depth
   measurement is needed

www.pioneerps.com



## **PPS71 PTS & PTS-C Geothermal Tools**

### **Memory Tool Specifications**

Sampling Rate	0.1 s – 1.8 hrs/per sample
Data Sets	Time / Pressure / Temperature / Flow
Memory Capacity	6,000,000 data Sets
Communication Interface	USB
Communication Rate	115,200 bits/s
Operation Voltage	2.7 – 3.9 VDC
Battery	180 °C (356 °F) C-size Li-battery (5 A hr/3.6 V)
Connector	Lemo 6 pin with locker

## Surface SRO Interface

Transmitter Sampling Rate	0.1 s – 1.8 hrs/per sample
Communication Distance	7,000 meters
Data Transmission Rate 9,60	00 bits per second via standard electrical cable
Data Transmission Distance	Up to 7,000 meters via standard electrical
cable	
Compatibility	Warrior 8 or newer versions
Communication Port	USB 2.0 to PC
Power Input	100 - 240 VAC
Surface Unit Power Output	+60 VDC
Working Temperature	-40 °C (-40 °F) to 85 °C (185 °F)
Humidity	90%
Condensation	No
Material	Aluminum
Connectors 1 AC Power, 1	DC Power, 1 USB Port and 1 Gauge Interface
Dimensions-inches	7.75 (196 mm) x 4 (101 mm) x 3.25 (82 mm)
Interface	USB 2.0

### Mechanical and Materials

Service	Sour Services	
Outside Diameter-inches	1.56 (39 mm) Memory Only   1.75 (44 mm)	
Overall Length Memory Tool–inches 66.7 (1,694 mm) 1.75" OD tool with 2.125" OD spinner		
	66.3 (1,684 mm)1.75" OD tool with 1.69" OD spinner	
	66 (1,676 mm) 1.56" OD tool with 1.44" OD spinner	
Overall Length SRO Tool-in	nches 111.9 (2,842 mm) with 2.125" OD spinner	
	111.5 (2,832 mm) with 1.69" OD spinner	
Housing Material	Austenitic stainless steel	





## **PPS71 Elite & Quartz Geothermal Tools**

The **PPS71 Elite Geothermal Tools** are designed for extreme, high temperature downhole conditions. The robust electronics combined with vacuum flask technology allow these products to perform at 350 °C (662 °F) continuously, for four hours. The tool measures pressure, temperature, casing collar location, flow profile and gamma rays, and can be configured as either a memory tool or surface read out tool (SRO) tool. The measurements are done with a highly accurate silicon-sapphire (piezo) transducer, a fast response resistance temperature detector (RTD), either a continuous or fullbore spinner flowmeter, magnetic CCL and sensitive gamma ray crystal which detects incoming gamma rays from the formation.



#### Pressure Measurement

Sensor Type Pressure Range Accuracy Resolution

#### Temperature Measurement

Sensor Type Temperature Range Accuracy Resolution

#### Flow Measurement

Sensor Type Flow Rate Range Accuracy (≥ 20 RPS) Accuracy (≤ 20 RPS) Resolution (≥ 20 RPS) Resolution (≤ 20 RPS)

#### Gamma Measurement

Sensor Type Sensitivity

#### Silicon-Sapphire 5K psi | 10K psi ± 0.03% FS 0.0003% FS

RTD (Pt1000; 4-wire) 300 °C (572 °F) | 350 °C (662 °F) ± 0.5 °C 0.01 °C

> Reed switch/magnetic 5-7,000 RPM  $\pm 0.5$  revolution  $\pm 0.25$  revolution 0.5 RPS 0.1 RPS

Crystal, Nal (scintillation type) Typically 1.7 CPS/API Quartz 5K psi | 10K psi | 18K psi | 25K psi ± 0.02% <0.01

RTD (Pt1000; 4-wire) 300 °C (572 °F) | 350 °C (662 °F) ± 0.5 °C 0.01 °C

> Reed switch/magnetic 5 – 7,000 RPM ± 0.5 revolution ± 0.25 revolution 0.5 RPS 0.1 RPS

Crystal, Nal (scintillation type) Typically 1.7 CPS/API

www.pioneerps.com



## **PPS71 Elite & Quartz Geothermal Tools**

#### Environmental

Temperature Rating–Standard Hou	sing 177 °C (350 °F) with standard
housing	
Temperature Rating–Flask Housing	J 300 °C (572 °F) OD 1.56"   350 °C (662 °F)
OD 1.75"	
Downhole Time (OD 1.75") 4 hours	at 350 °C (662 °F)   6 hours at 300 °C (572 °F)
8 hours a	t 250 °C (482 °F)   10 hours at 200 °C (392 °F)
Downhole Time (OD 1.56") 4 hours at	300 °C (572 °F)   5.5 hours at 250 °C (482 °F)
	7.5 hours at 200 °C (392 °F)

### **Memory Tool Specifications**

Sampling Rate	0.1 s – 1.8 hrs/per sample
Data Sets	Time / Pressure / Temperature / Flow / CCL / Gamma
Memory Capacity	2,000,000 data Sets
Communication Inter	face USB
Communication Rate	115,200 bits/s
<b>Operation Voltage</b>	5.5 – 7.2 VDC
Battery	165 °C (329 °F) Two C size Li-battery (5 A hr/7.2 V)
Connector	Lemo 4 pin with locker

### Surface SRO Interface

Data Transmission Rate 9,600 bits per second via standard electrical cable **Data Transmission Distance** Up to 7,000 meters via standard electrical cable Compatibility Warrior 8 or newer versions **Communication Port** USB 2.0 to PC Power Input 100 - 240 VAC Surface Unit Power Output +60 VDC -40 °C (-40 °F) to 85 °C (185 °F) Working Temperature Humidity 90% Condensation No Material Aluminum 1 AC Power, 1 DC Power, 1 USB Port and 1 Gauge Interface Connectors Dimensions-inches 7.75 (196 mm) x 4 (101 mm) x 3.25 (82 mm) Interface **USB 2.0** 

### Mechanical and Materials

Service	Sour Services
Outside Diameter-inches	1.56 (39 mm) Memory Only   1.75 (44 mm)
	1.83 (46 mm) Memory Only   1.85 (47 mm)
Overall Length	Tool has multiple configurations, please contact
	a PPS representative for details
Housing Material	Austenitic stainless steel   Monel K500

SRO Transmitter

PPS71 Quartz Tool with Flask

## **PPS71 G-CCL Geothermal Tools**

The **PPS71 G-CCL Geothermal Tools** are designed for extreme, high temperature downhole conditions. The robust electronics combined with vacuum flask technology allow these products to perform at 350 °C (662 °F) continuously, for four hours. The tool measures casing collar location, and gamma rays, and can be configured as either a memory tool or surface read out tool (SRO) tool.

		PPS71 G-CCL
	CCL	GAMMA
Gamma Measurement		Features:
Gamma Sensor Type	Crystal, Nal (scintillation type)	
Gamma Sensitivity	Typically 1.7 CPS/API	Operating temperatures
<b>T</b> 10 10 10		up to 350 °C (662 °F)
Tool Specifications		
Downhole Time (OD 1.75")	4 hours at 350 °C (662 °F)	<ul> <li>Operates in either memor or surface read out mode</li> </ul>
Memory Capacity	2,000,000 data sets	or surface read out mode
Sampling Rate	0.1 s – 1.8 hrs/per sample	Surface read out mode
SRO Data Transmission Distance U	Ip to 7,000 meters via standard electrical cable	using e-line is compatible
SRO Interface Compatibility	Warrior 8 and up	with the Warrior or PPS
Service	H2S / CO2 Services	SRO acquisition system
Overall Length Memory Tool-inches	76.1 (1,933 mm) 1.75" OD tool	
Overall Length SRO Tool-inches	100.6 (2,555 mm) 1.75" OD tool	Can be combined with
Housing Material	Austenitic stainless steel	PPS36 DepthWatcher
		if depth measurement is needed

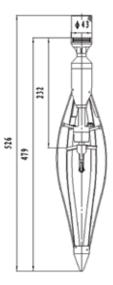


## **Fullbore Spinner**

The  $\phi$ 43mm six arm caged fullbore flowmeter uses a collapsible spinner to measure the flowrate. When the tool passes through a constriction, the arms close with the spinner stopped and folded for protection. In the larger diameter of casing, the arms open with the spinner unfolded. When fluids flow though the spinner, it rotates at a speed proportional to the speed of fluids flow. The rotation is coupled through the magnets to the magneto sensitive elements in the electronics section and is processed in circuit to get the corresponding pulse signal, so as to get the flowrate of the well fluids.



Pressure	
Maximum Pressure–MPa	80 (11.6K psi)
Temperature	
Maximum Rating-°C	270 (518°F)
Characteristics	
Threshold	0.55-0.76m/min (1.8-2.5ft/min)
Weight	Approximately 1.5 Kg
Size	φ43×526 mm (11,116 "×20.7")
Zero Length	232 mm (9.13")
Make-up Length	479 mm (18.86″)
MAX OD	φ105 mm (4.13″)
Min OD	φ96 mm (3.78")
Spinner Diamter	φ64 mm (2.52″)



## **PPS36 DepthWatcher**

The **PPS36 DepthWatcher** is a portable depth recorder that runs on batteries or external power and has an LCD display that an operator can use to see the actual depth, speed, and tension during a slickline job. The recorder can be set up using a very simple menu or by connecting to a PC. It can be operated on a stand alone mode (Memory) or on a real time mode (SRO) with the use of a PC to display depth, speed, tension and two additional channels. It is also equipped with three additional 4-20mA channels for measuring other wellhead parameters.



#### Characteristics

Depth Accuracy	±0.3 ft. (0.1 m)
Display	LCD Graphic Display (320 x 240)
Memory	48 MBytes
Power Input Voltage	6 - 28 VDC, 200 mA at 12 VDC or Lithium Battery Pack
Sampling Rate	0.1 second to 1.8 hours
Encoder	+5 V Optical Encoder (512 pluses per rev. or better)
External Channels	3 × 4 - 20 mA
Depth Alarm	Up to 8 w/Close to Surface Alarm
Speed Alarm	One
Tension Alarm	One
Dimensions-inches	4.30 (H) × 7.90 (W) × 9.10 (L)
Weight	8 lbs
Operating Temperature	-20 °C (-4 °F) to 70 °C (158 °F)
Communication	USB 2.0 (Type-B Port)
Data Transfer Rates	Up to 1.8 MBits/second
Enclosure Type	NEMA 4

## **Applications:**

- Slickline Depth Recorder
- Coiled Tubing Depth Recorder with Customized Adapter
- Wireline Depth Recorder





### Smart Gauges and Simple Software



## Pioneer Petrotech Services Inc.

Unit 105-1437 47 Ave. NE Calgary AB T2E 6N7 Canada Tel: 1–403–282–7669 Fax: 1–403–282–0509 Toll Free in Canada & USA: 1–888–PP–GAUGE (774–2843) E-mail: sales@pioneerps.com www.pioneerps.com

© Copyright 2024 Pioneer Petrotech Services Inc Main Catalogue Revision 09, Document ID: MRKT-B-EnglishALL-20240831